

Year 2 Maths 30/06/2020



Lesson Aims

- I can name 3D shapes
- I can talk about their properties and use the words: edge, face and vertices correctly.
- I can go on a shape hunt and identify different 3D shapes.



Fluency

There are 30 people on a bus. 13 people get off.

How many people are left on the

bus?





Fluency

There are 30 people on a bus. 13 people get off.

How many people are left on the

bus?

30-13=17

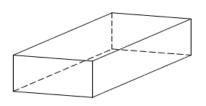


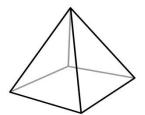


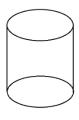
Main Teaching

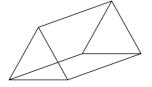
What are these 3D shapes called?













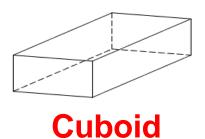


Main Teaching

What are these 3D shapes called?

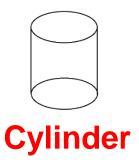


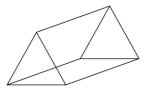
Sphere






Square based pyramid





Triangular prism











cone









cube









cuboid









cylinder









Triangular prism









Square based pyramid









Sphere



Your task....

Look around your home for objects that have a 3D shape.

Write or draw them in the correct box on the sheet.

I can find different 3D shapes around my house or earden.

cube	sphere	ome for objects the Write or olran rectangular prism		cone	cylinder
	Spring		ручны		Cyli Ma
47		4			



To finish things off...

How could you sort these objects?

Can you find some other classroom objects to add to each

set?

